









Rinstrum R420 ABS Indicators Panel Mount and Full Housing

The R400 series of indicators is designed with both the installer and operator in mind and covers a wide range of applications. The indicators are engineered and built to last with reliability being foremost. The modular design allows for the installation to be commissioned with only the components required, saving time and money.

Features

- AC and DC options
- LCD with 4 alpha-numeric displays and LED backlighting
- OIML, NMI and NTEP trade approved
- Built-in RS232/RS485
- IP65-rated ABS housing
- Ethernet and Profibus DP support
- Robust precise analogue output module
- Versatile application software



Superior diagnostics and support

- Range of diagnostic tools and features
- Hardware configuration report: summarizes how the indicator hardware is set up, providing a record for maintenance purposes or fault finding
- Force Output and Test Input functions: allow the installer to specifically test I/O to assist in site setup
- Ability to swap modules in and out without recalibration of the indicator

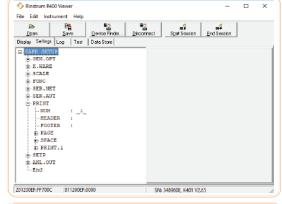
View400 Fast Efficient Indicator setup via a PC

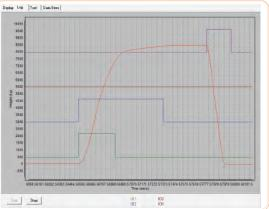
View400 displays the complete menu structure of the indicator on the PC with convenient drop-down menus for setting selection.

- Enter custom print strings using the PC
- Set up the indicator and save the configuration and calibration for maintenance purposes or load the RIS file onto multiple indicators
- Create a real-time graph from the log that is ideal for diagnostics

Save400 - Reading and writing Indicator setup

Save400 is a software tool that reads and writes R400 indicator setup and configuration. It allows for a setup to be exported for update and then be reimported.





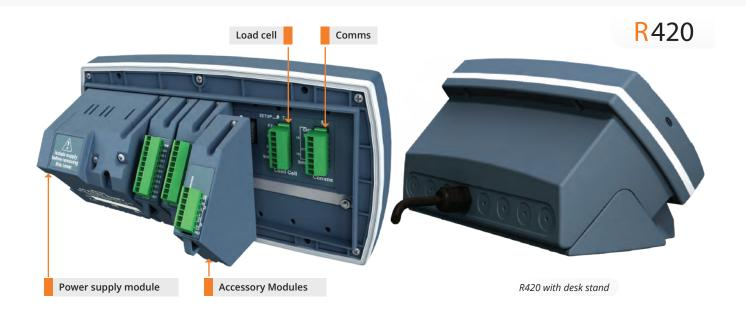


Lua Programmability





- Embedded Lua scripting with accessory module
- Enhance functionality by installing a range of application packages
- Open-source library and comprehensive API enable you to write your own applications or engage Rinstrum to write them for you through our Lua MAX programme
- Use the embeded web server to create browser-based user interfaces



Rugged Load Cell Input

Designed to take 16x350 ohm load cells @0.25uV/D; providing flexibility and reducing the need for summing hardware, simplifying the installation and saving money. The load cell input is protected with onboard transorbs to limit damage from external voltage surges.

rinLINK for establishing a temporary connection to a PC

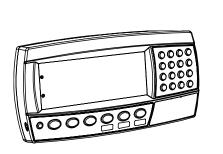
The rinLINK provides an isolated optical serial connection directly on the front of the indicator. It is magnetically coupled for easy access in situ for updates/setup of the indicator, saving the installer time and effort.

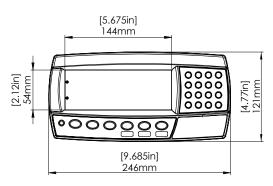
The rinLINK can be used to download new firmware or to provide the connection to the PC running Viewer for indicator configuration.

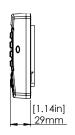


RS232/ RS232 Module	RS232/RS485 Module	RS485/RS485 Module	AC Module	Lua Module	I/O Module	Button Module	Analogue Output	Data Storage Device Module
• Electrically isolated RS232 serial communication	• Electrically isolated serial communication	Electrically isolated RS485 networking	• 110-240 VAC in	Lua programmability	8 I/O Configure as input or output	4 voltage free inputs	• 4-20mA or 0-10V analogue output	Nonvolatile alibi memory storage (6M bytes)
Status LEDs	• Status LEDs	Status LEDs	• 12 VDC out	Ethernet PortUSB Host PortTelnet/SSH remote access	Electrically isolated Status LEDs Outputs – high current DC Active high I/O		 Electrically isolated Fast 400Hz update 2 digital I/O 	Compatible with later versions of software

Panel Mount

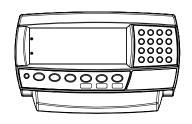


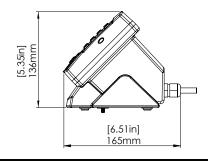




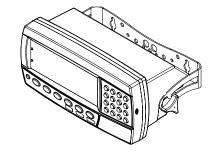
Desk Stand

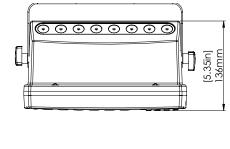


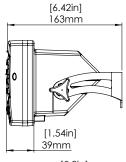


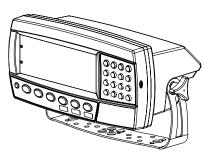


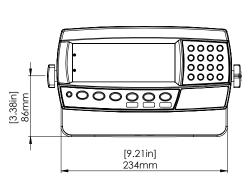
Post Mount/Wall Mount

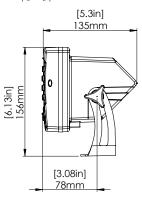














AUSTRALIA

Rinstrum Pty Ltd 41 Success Street Acacia Ridge 4110 Australia

Ph: +61 / 3216 /166 Fax: +61 7 3216 6211 Email: sales@rinstrum.cor

ΙΙςΛ

Rinstrum Inc 1349 Piedmont Drive Troy, Michigan 48083 United States

Toll Free 1 877 829 9152 Ph: +1 248 680 0320 Fax: +1 248 499 1331

EUROPE

Rinstrum Europe GmbH Hans-Böckler-Straße 42 D-40764 Langenfeld Germany

Ph: +49 (0)2173 165162-10
Fax: +49 (0)2173 165162-29
Email: sales eu@rinstrum.com